



Parent Meeting Introduction to Read Write Inc.

Reading changes everything

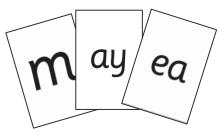
Teach a child to read and keep that child reading and we will change everything.

And I mean everything.

Jeanette Winterson



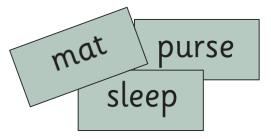
Read Write Inc. Phonics daily lessons













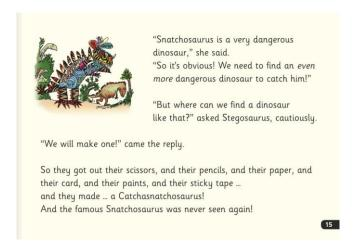




Reading the RWI books









Progress groups

- Group children by phonic stages.
- Teach to the group's challenge level.
- Re-assess all children every half term.



What is phonics?

Sounds

mat

ship

Graphemes

demonstrate, containing, roamed, trivial, injured, whimper



English alphabetic code

- 44 sounds
- 26 letters
- Over 150+ graphemes (letter combinations)

One of the most complex alphabetic codes in the world.




Speed Sounds Set 1 and Set 2

Consonant sounds – stretchy

f	l	m	n	r	S	V	Z	sh	th	ng
										nk]

Consonant sounds – bouncy



Vowel sounds – bouncy

Vowel sounds – stretchy

a	е	i	0	u	ay	ee	igh	ow
---	---	---	---	---	----	----	-----	----

Vowel sounds – stretchy

00 00	ar	or	air	ir	ou	oy
-------	----	----	-----	----	----	----



Speed Sounds Set 3

Consonant sounds

f	l	m	n	r	S	V	Z	sh	th	ng
ff	ll	mm	nn	rr	SS	ve	ZZ	ti		nk
ph	le	mb	kn	wr	se		s	ci		
					С		se			
					ce					

b bb	c k	d dd	J	h	j g	p pp	qu	t tt	w wh	y	ch tch
	ck ch				ge dge						

Vowel sounds

a	е	i	0	u	ay	ee	igh i-e	ow
	ea				а-е	e−e	î-e	о̂-е
					ai	y	ie	oa
						ea	i	0
						е	y	

00	00	ar	or	air	ir	ou	oy	ire	ear	ure
û-e			oor	are	ur	ow	oi			
ue			ore		er					
ew			aw							
			au							




Speed Sounds Set 1

Consonant sounds – stretchy

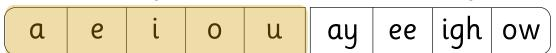
f	l	m	n	r	S	V	Z	sh	th	ng nk
---	---	---	---	---	---	---	---	----	----	----------

Consonant sounds - bouncy



Vowel sounds – bouncy

Vowel sounds – stretchy




Vowel sounds – stretchy

($\overline{}$	00	ar	or	air	ir	011	
	OO	00	ui	OI	an	LI LI	ou	og




We connect learning to a picture





Sounds + blending = word reading



sat



Fred Talk routine

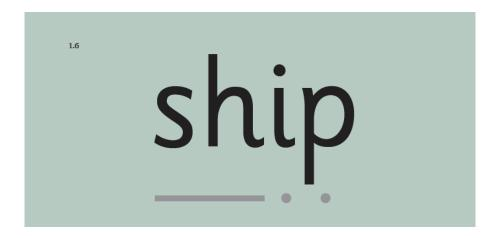
- 1. Say the word in sounds e.g. c-a-t.
- 2. Ask the child to repeat.


Can they 'jump-in' with the whole word?

- 3. Say the word in sounds followed by the whole word e.g. c-a-t, cat
- 4. Ask the child to repeat.



'Special Friends', 'Fred Talk'







Red Words

Ι

said

This is Red Hat Rob.



"I will grab that cash box," he said.



Books that will be sent home

As your chid progresses















Welcome to the Read Write Inc. Phonics eBook Library.

Here you'll find eBooks of the core Storybooks for Read Write Inc. Phonics, from the Sound Blending books to Grey level. There are also two non-fiction eBooks for each level, from Green to Grey. Click the resources tab to explore the collection, or download our overview chart for a full list.

You can assign these eBooks for pupils to read at home after the 'third read' of the book in class.

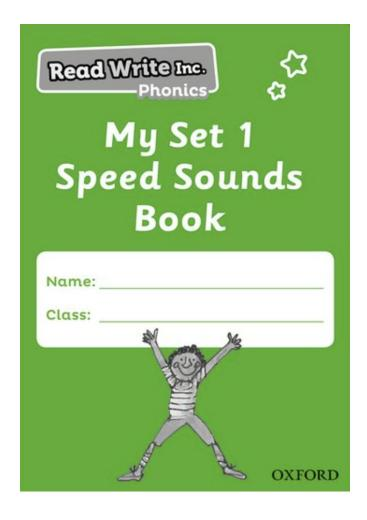
Ready to get started? Find out how to set up individual student logins and more on our support site.

Not subscribed yet? Find out how to subscribe to the Read Write Inc. Phonics eBook Library.





Practice at home



We will be sending a sounds book home with your child




Teaching letter formation

Handwriting phrases for helping your child to form letters

This works best if your child practises for a short time every day.

- 1. Show the picture side and air-write as you say the phrase.
- 2. Ask your child to practise in the air with you.
- 3. Using a sharp pencil and sat at a table, encourage your child to have a go.
- 4. Praise your child for their efforts.
- m Maisie, mountain, mountain
- a round the apple, down the leaf
- S slither down the snake
- d round his bottom, up his tall neck and down to his feet
- t down the tower, across the tower
- i down the body, dot for the head
- n down Nobby, over his net
- p down the plait and over the pirate's face
- g round her face, down her hair and give her a curl



What can I do?

- 1. Use pure sounds rather than letter names.
- 2. Use Fred Talk to help your child to read and spell words.
- 3. Listen to your child read their Storybook every day.
- 4. Watch the Virtual Classroom films together.
- 5. Read stories to your child every day.



Online resources available

Ruth Miskin Parents' Page:

https://www.ruthmiskin.com/parents/

Ruth Miskin Facebook:

https://www.facebook.com/miskin.education

Free e-books for home reading:

http://www.oxfordowl.co.uk/Reading/



Any questions?





Reading feeds the imagination, it expands horizons and offers new and exciting ways of seeing and making sense of our lives and of the world around us.

Michael Morpurgo

